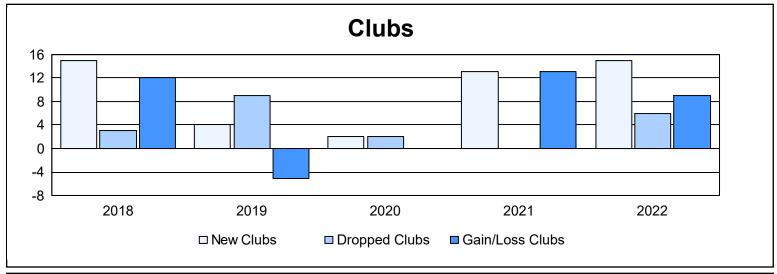
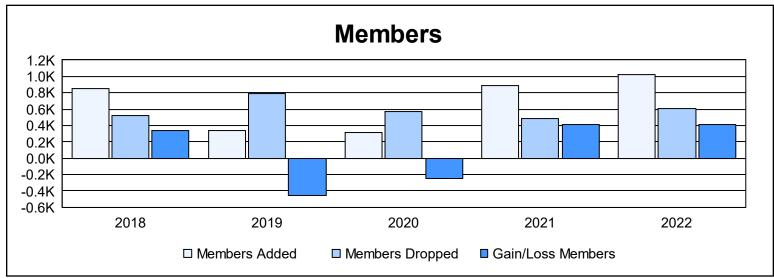
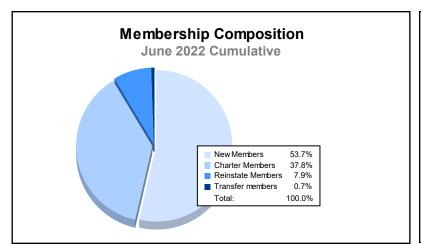
District 320 G

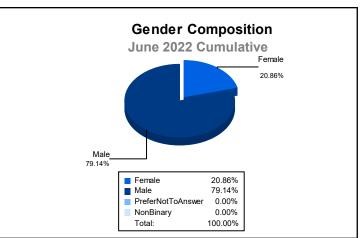
As of June 2022 Cumulative

Year	New Clubs	Dropped Clubs	Gain/ Loss Clubs	New Members	Charter Members	Reinstate Members	Transfer Members	Total Member Added	Total Members Dropped	Gain/ Loss Members
2017-2018	15	3	12	490	328	22	9	849	516	333
2018-2019	4	9	-5	196	118	20	1	335	786	-451
2019-2020	2	2	0	194	64	35	27	320	572	-252
2020-2021	13	0	13	500	338	48	4	890	482	408
2021-2022	15	6	9	547	385	80	7	1,019	606	413
Average	10	4	6	385	247	41	10	683	592	90









MBR0065 Page 2 of 2 4/10/2023 8:13:55AM